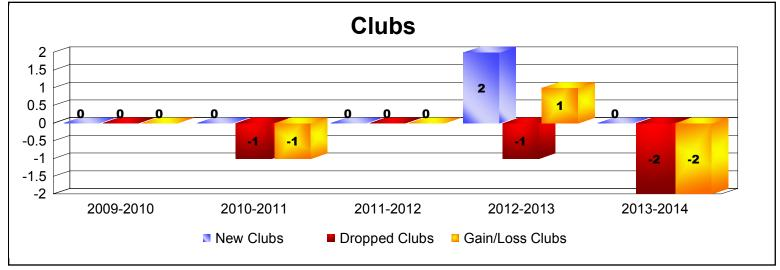
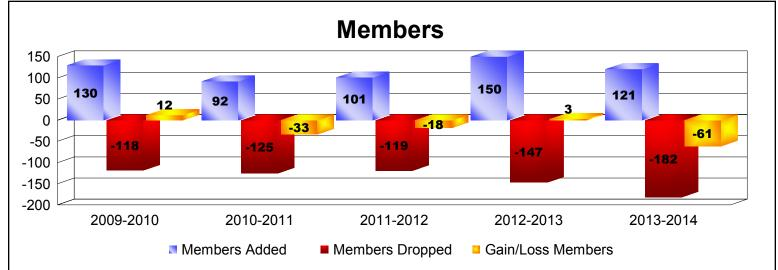
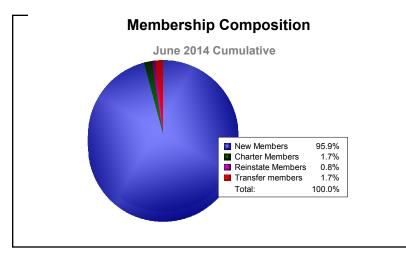
District 13 E

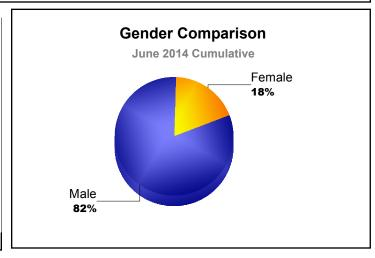
As of June 2014 Cumulative

Year	New Clubs	Dropped Clubs	Gain/ Loss Clubs	New Members	Charter Members	Reinstate Members	Transfer Members	Total Member Added	Total Members Dropped	Gain/ Loss Members
2009-2010	0	0	0	113	0	4	13	130	-118	12
2010-2011	0	-1	-1	87	0	3	2	92	-125	-33
2011-2012	0	0	0	98	0	1	2	101	-119	-18
2012-2013	2	-1	1	100	45	3	2	150	-147	3
2013-2014	0	-2	-2	116	2	1	2	121	-182	-61
Average	0	-1	0	103	9	2	4	119	-138	-19









MBR0065 Page 1 of 1 9/2/2014 12:32:05PM